

Reading Buddies Chart

This handy chart shows you the plans for each session. Look for more details in the guide.

| Watch Together | Play Together | Read Together | Write Together |
|--|--|-------------------------------------|---|
| 1. Martha and Skits special words: extraordinary, stupendous, talent, unique | Game: Choose and Chat | Write in the title of your book: | Reading Buddies Journal: What does Martha see that is so extraordinary? |
| 2. Martha to the Rescue special words: hero, rescue, brave, courageous | Activity: Make a SuperPup Puppet | Write in the title of your book: | Reading Buddies Journal: If you were a superhero, what courageous thing would you do? |
| 3. Firedog Martha special words: fantasy, real, pretend, actually | Game: Tic-Tac-Talk— Fantasy or Real? | Write in the title of your book: | Reading Buddies Journal: Make up two stories, one fantasy and one real: One day I was walking down the street and I saw |
| 4. Martha in Charge special words: remedy, recuperate, healthy, cure | Game: Choose and Chat | Write in the title of your book: | Reading Buddies Journal: Write about a time that you felt sick.What helped you recuperate? |
| 5. Perfectly Martha special words: obey, disobey, obedient, disobedient | Game: Skits's Tricks at pbskids.org/martha Try to meet in the library or computer lab for this session. | Write in the title of your book: | Reading Buddies Journal: Write in Martha's journal. Today, I was a disobedient dog. This is what I did. Tomorrow, I will be an obedient dog. This is what I will do. |
| 6. Martha Walks the Dog special words: pleasant, unpleasant, compliment, bully | Game: Choose and Chat | Write in the title of your book: | Reading Buddies Journal: Bob's owner is giving Bob compliments. What is he saying? Write the words. |
| 7. Martha Calling special words: allowed, permitted, forbidden, rule | Game: Tic-Tac-Talk— Name the Rule! | Write in the title of your book: | Reading Buddies Journal: Write a rule: No allowed! Draw a picture sign to go with your ru |
| 8. There Goes the Neighborhood special words: buddy, ignore, prejudice, tolerate | Game: Choose and Chat | Write in the title of your book: | Reading Buddies Journal: Write a note to your buddy. |
| 9. Dog Fight special words: bicker, quarrel, negotiate, truce | Game: Truce! | Write in the title of your book: | Reading Buddies Journal: What can Martha and Skits share? |
| 10. Martha Says It with Flowers special words: considerate, inconsiderate, thoughtful, sincere | Activity: Make a Thank-You Card | Write in the title of your book: | Reading Buddies Journal: Who would you make a birthday basket for? |



Notes

Welcome to the Martha Speaks Reading Buddies Program

Thanks for being a Big Buddy! You will be helping a younger student, your Little Buddy, understand and use new vocabulary words.

Learning new words through listening and speaking is very important for young kids. When kids start reading by themselves and "meet" these words in books, they will know what the words mean. The more words young kids know, the better they do in school.

Each time you meet with your Little Buddy, you will:

- **I.** Watch a Martha Speaks show together. The show introduces four "special" words—the new vocabulary words.
- 2. Talk a little bit about the show, using some of the special words.
- **3.** Play a game or do an activity together that uses the four special words.
- **4.** Read a book to your Little Buddy. You'll be using the same four special words to talk about the book together.
- **5.** Write and draw together in your *Reading Buddies Journal*. Each *Journal* page will tell you what to do.

Before you meet with your Little Buddy, you will work with another Big Buddy. Together, you will go through each session in your *Big Buddy Guide*. You will review the special words and gather materials. Then you will play the game and read the book as if you were with your Little Buddy. By practicing with another Big Buddy, you will know exactly what to do with your Little Buddy.

We hope you enjoy being a Big Buddy!



Before meeting with your Little Buddy, work with your Big Buddy partner to: Read and role-play the session plan. Cut out the cards and play the Choose and Chat game.

Read the selected book

aloud. Ask and answer

• Review the Journal activity.

the questions.

Martha and Skits

Session 1

About the Story

A new puppy has joined Martha's family. His name is Skits. Will Skits grow up to be extraordinary and unique like Martha?

Special Words

extraordinary: Extraordinary means amazing, unusual, not at all ordinary.

stupendous: Something that is *stupendous* is terrific, really great.

talent: A talent is something that you are very good at, like drawing or whistling.

You can show off your talent at a talent show!

unique: Something that is unique is one-of-a-kind, different, not like anything else.

Materials

Game: Choose and Chat

Book:

Reading Buddies Journal

Pencils, markers

Watch Together: "Martha and Skits"

- Watch the show with your Little Buddy.
- Listen for the "special" words.
- Find a place where you and your Little Buddy can talk, play, and read together.

Talk and Play Together

Ask your Little Buddy:

- What special talent makes Martha unique and extraordinary? (She can talk.)
- Can Skits talk, too? (No.) What is his special talent? (Catching flying objects.)
- Would you rather have a dog like Martha, or a dog like Skits as a pet? Why?

Game: Choose and Chat

- **I.** Place the eight game cards face down on a desk or on the floor.
- **2.** Explain the rules to your Little Buddy.
 - Your Little Buddy will choose a card.
 - You will then read the card aloud.
 - Both you and your Little Buddy will answer the question or follow the directions on the card.
- **3.** Try to use one of the special words in your answers. For example, you might say: I am **unique** because I have three freckles in a row on my arm.
- 4. Take turns choosing cards until all eight cards have been played.

Read Together


Read the story aloud. Then talk about the following questions with your Little Buddy. This is a chance to use some of the special words from the MARTHA SPEAKS show!

- Does one of the characters in this book have a unique talent? If so, describe it.
- What was the most stupendous or extraordinary part of this story?
- Show me your favorite picture in the book. What do you like best about it?

Write Together

Show your Little Buddy the *Reading Buddies Journal*. You can each write your name on the cover. Decorate the cover with a photo of you and your Little Buddy, a drawing of yourselves, or some other decoration.

- Open the Reading Buddies Journal to Session 1. Read what Martha is saying.
- Ask, What does Martha see that is so **extraordinary**? Make up an answer together. Try to use one of the special words in your answer (see the bottom of the *Journal* page).
- Write the answer in the Journal. (One or two sentences is great.)
- With your Little Buddy, draw a picture in the bubble to go with your story.





Before meeting with your Little Buddy, work with your Big Buddy partner to:

- Read and role-play the session plan.
- Make a SuperPup puppet to show your Little Buddy.
- Read the selected book aloud. Ask and answer the questions.
- Review the Journal activity.

Martha to the Rescue

About the Story

Martha wants to be just like her favorite TV star, Courageous Collie Carlo. Can Martha prove that she can also be a brave doggy hero?

Special Words

hero: A hero is someone you think is wonderful, someone you admire.

rescue: To rescue someone means to save him or her from danger.

brave: Being *brave* means doing something good, even though you're afraid.

courageous: Someone who is *courageous* is very brave.

Materials

Activity: Make a SuperPup Puppet

Book:

Reading Buddies Journal

Paper lunch bags (2), colored paper, scissors, markers, tape or glue stick

Watch Together: "Martha to the Rescue"

- Watch the show with your Little Buddy.
- Listen for the "special" words.
- Find a place where you and your Little Buddy can talk, play, and read together.

Talk and Play Together

Ask your Little Buddy:


- What did Helen do that was really **brave**?
- At the end of the show, did you think Martha was a hero? Why or why not?
- What does **courageous** mean?
- Try saying this tongue twister three times with your Little Buddy: Courageous Collie Carlo

Activity: Make a SuperPup Puppet

You'll need a paper lunchbag, markers, scissors, colored paper, and tape or a glue stick.

- Show your Little Buddy the SuperPup Puppet you have made. Follow the directions on the "Make a SuperPup Puppet" Activity Sheet to help your Little Buddy make his or her own.
- 2. Ask your Little Buddy, What can our SuperPup heroes rescue? Think up some ideas together and act them out, using the SuperPup Puppets. Try to use some of the special words. For example: The brave heroes rescue a cat stuck in a tree! or The courageous SuperPups rescue a kid who is lost in the mall!

Session 2



Firedog Martha

Session 3

About the Story

Martha's dream has come true. She's going to be a firedog. Maybe she will learn to slide down a fire pole and use a fire hose!

Special Words

fantasy: A *fantasy* is something you make up or imagine. A fantasy is not real. **real:** Something that is *real* is true, not make-believe.

pretend: To pretend is to imagine or make something up.

actually: Actually means "really" or "truthfully"—something that is real actually happened.

Materials

Game: Tic-Tac-Talk

Book:

Reading Buddies Journal

Game pieces (5 in one color and 5 in a different color)

Watch Together: "Firedog Martha"

- Watch the show with your Little Buddy.
- Listen for the "special" words.
- Find a place where you and your Little Buddy can talk, play, and read together.

Talk and Play Together


Ask your Little Buddy:

- Martha thought firedogs had to wear firefighter clothes. Was that **fantasy** or **real**?
- How did Martha **actually** help the firefighters?
- What was your favorite part of the story?

Game: Tic-Tac-Talk—Fantasy or Real?

This game is like Tic-Tac-Toe, but you play until all the spaces are filled. There is no winner or loser.

- **I.** Give your Little Buddy five game pieces of one color. Keep five game pieces of a different color for yourself.
- **2.** Let your Little Buddy place a game piece on a picture. Ask your Little Buddy: *Is the picture fantasy or real?*
- 3. After your Little Buddy answers **fantasy** or **real**, ask, Why? Help your Little Buddy use the words **real**, **pretend**, or **actually** in his or her answer. For example: Pigs don't **actually** fly. That's just **pretend**. Or **Real** kids can ride bikes.
- 4. Now it's your turn to choose a picture. Your Little Buddy will ask you: Is it fantasy or real? Why? Use the word real, pretend, or actually in your answer.
- **5**. Play the game until all the spaces are filled.



Before meeting with your Little Buddy,

Big Buddy partner to:

• Play the Tic-Tac-Talk game.

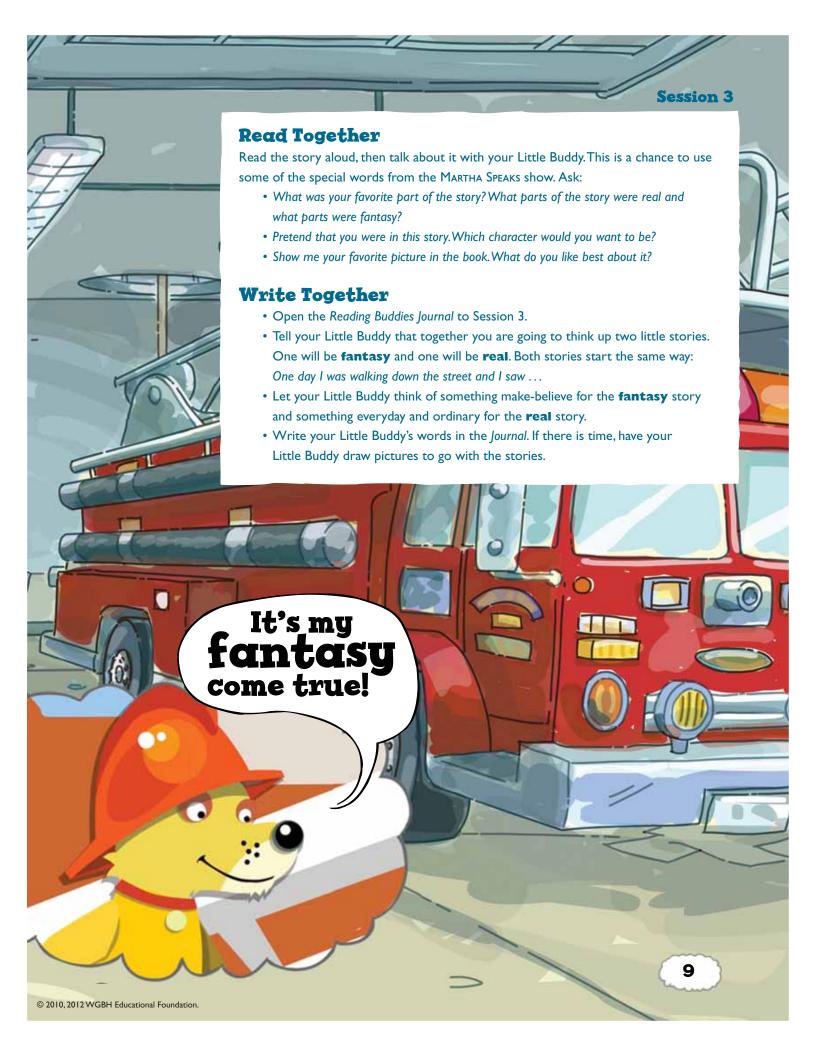
• Review the Journal activity.

 Read the selected book aloud. Ask and answer the questions.

work with your

 Read and role-play the session plan.

ır aı



Before meeting with your Little Buddy, work with your Big Buddy partner to:

- Read and role-play the session plan.
- Cut out the cards and play the Choose and Chat game.
- Read the selected book aloud. Ask and answer the questions.
- Review the Journal activity.

Martha in Charge

Session 4

About the Story

Mom is out and Helen is sick in bed, so Martha is in charge. She wants to find a cure for Helen. Maybe candy and pizza will help!

Special Words

remedy: A remedy is something that makes you feel better when you're sick.

recuperate: When you recuperate from a sickness, you feel better.

healthy: If you are healthy, you feel strong and good. Healthy is the opposite of sick. cure: To cure someone means to help someone who is sick get well again.

Materials

Game: Choose and Chat Book: **Reading Buddies Journal** Pencils, markers, scissors

Watch Together: "Martha in Charge"

- Watch the show with your Little Buddy.
- Listen for the "special" words.
- Find a place where you and your Little Buddy can talk, play, and read together.

Talk and Play Together

Ask your Little Buddy:

- What was your favorite part of the story?
- When Helen had a sore throat, her mom knew how to cure it. What did Helen's mom tell her to do?
- Did Helen recuperate?

Game: Choose and Chat

- 1. Place the eight game cards face down on a desk or on the floor.
- 2. Explain the rules to your Little Buddy:
 - Your Little Buddy will choose a card.
 - You will then read the card aloud.
 - Both you and your Little Buddy will answer the question on the card.
- **3.** Try to use one of the special words in your answers. For example: Getting lots of sleep is a good **remedy** for a cold.
- 4. Take turns choosing cards until all eight cards have been played.





Before meeting with your Little Buddy, work with your Big Buddy partner to:

- Read and role-play the session plan.
- Read the selected book aloud. Ask and answer the questions.
- If a computer is not available you can do just the Reading Buddies Journal activity instead or check with your teacher.
- Review the Journal activity.

Perfectly Martha

Session 5

About the Story

Martha thinks there is something fishy about the Perfect Pup Institute. All of the dogs are acting perfectly perfect. What's wrong with them?

Special Words

obey: Obey means to do what you are told to do.

disobey: Disobey means to not do what you are told. Disobey is the opposite of obey.

obedient: If you are *obedient*, you do what you are told.

disobedient: If you are disobedient, you don't do what you are told.

Disobedient is the opposite of obedient.

Materials

Game: Skits's Tricks (This online game is on the MARTHA SPEAKS Web site at pbskids.org/martha.)

Book:

Reading Buddies Journal

Pencils, markers

Watch Together: "Perfectly Martha"

- Watch the show with your Little Buddy.
- Listen for the "special" words.
- Find a place where you and your Little Buddy can talk, play, and read together.

Talk and Play Together

Talk about these questions with your Little Buddy. Share your ideas, too.

- What was your favorite part of the story?
- Why did the dogs in the Perfect Pup Institute obey so perfectly?
- Do you think you would like to have a totally **obedient** dog? Why or why not?

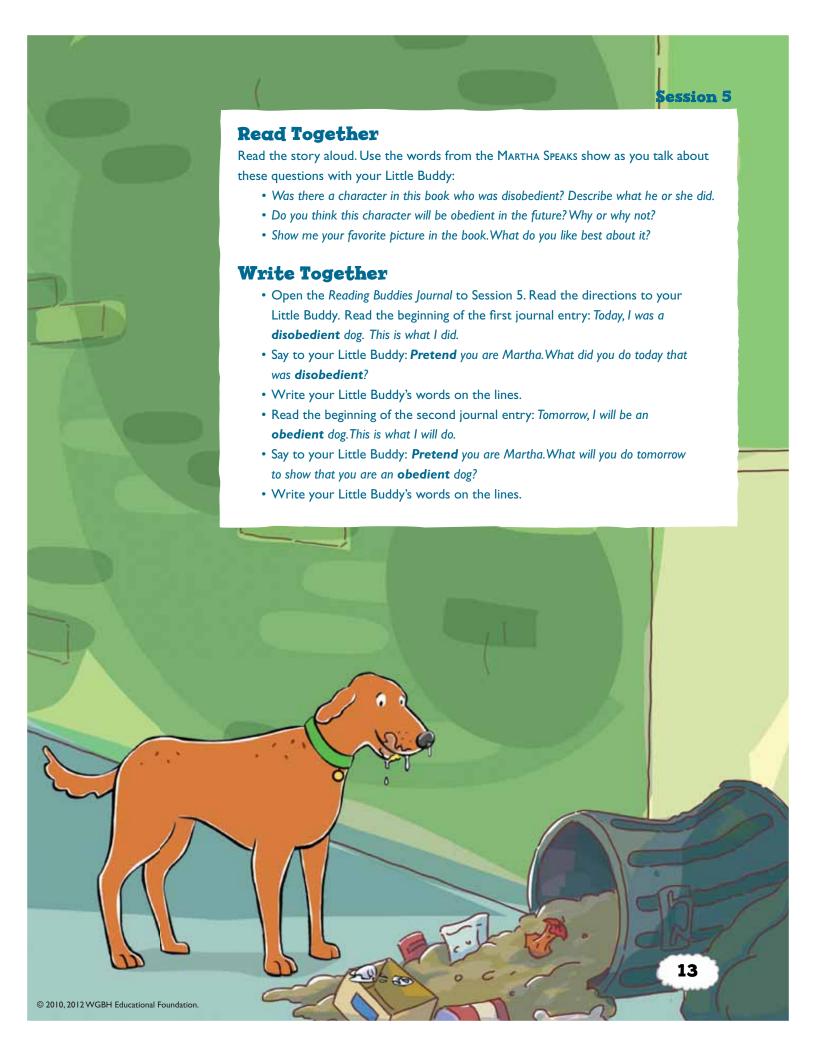
Game: Skits's Tricks

Go to **pbskids.org/martha** and click on Games. Then click on the blue, white, and red ball. This will take you to Skits's Tricks, where you can help Skits retrieve a ball, climb a ramp, find a sock, and more!

Click play to begin. As you play, you'll learn some new words, such as retrieve and catch. You can also use some of the special words from this session with your buddy. Ask, Is Skits an **obedient** dog? Can he **retrieve** a ball? Did Skits **obey** our directions? If you do not have a computer, do the Reading Buddies Journal activity now, instead of the game.

Sometimes it's hard to be obedient.





Martha Walks the Dog Session 6

About the Story

There's a new dog in town and he is loud and mean! Steak, squeaky toys, soothing music—nothing seems to calm him down.

Special Words

pleasant: Pleasant things are nice. They make you happy.

unpleasant: Unpleasant things are not nice. They make you sad or angry. **compliment:** A compliment is a nice thing that you say to someone, like: Your drawing looks great! Or Good job!

bully: A bully is someone who acts mean and bossy.

Materials

Game: Choose and Chat

Book:

Reading Buddies Journal Pencils, markers, scissors

Watch Together: "Martha Walks the Dog"

- Watch the show with your Little Buddy.
- Listen for the "special" words.
- Find a place where you and your Little Buddy can talk, play, and read together.

Talk and Play Together

Talk about these questions with your Little Buddy. Share your ideas, too.

- Bob was a **bully** to Martha and Helen. What **unpleasant** things did he do?
- When the parrot began to give Bob **compliments**, Bob calmed down and got happy. What **pleasant** things did the parrot say to Bob?
- What was your favorite part of the story?

Game: Choose and Chat

- **I.** Place the eight game cards face down on a desk or on the floor.
- 2. Explain the rules to your Little Buddy.
 - Your Little Buddy will choose a card. You will read the card aloud.
 - Both you and your Little Buddy will answer the question.
- **3.** Try to use one of the special words in your answer. For example, *Getting a present would be a pleasant surprise.*
- 4. Take turns choosing cards until all eight cards have been played.

Before meeting with

Big Buddy partner to:

your Little Buddy,

 Read and role-play the session plan.

Cut out the cards and

play the Choose and

Read the selected book

aloud. Ask and answer the

· Review the Journal activity.

Chat game.

questions.

work with your





Before meeting with your Little Buddy, work with your Big Buddy partner to:

- Read and role-play the session plan.
- Play the Tic-Tac-Talk game.
- Read the selected book aloud. Ask and answer the questions.
- Review the Journal activity.

Martha Calling

Session 7

About the Story

Martha has won a trip to the Come-On-Inn. There's only one problem. The rule at the inn is "No pets allowed."

Special Words

allowed: If something is allowed, it is okay for you to do it.

permitted: Permitted means the same as allowed; it's something that is okay to do.

forbidden: Something that is *forbidden* is *not* okay to do. It is against the rules.

Forbidden is the opposite of allowed.

rule: A rule tells you what you can do and what you are not allowed to do.

Materials

Game: Tic-Tac-Talk

Book:

Reading Buddies Journal

Game pieces (5 in one color and 5 in a different color)

Watch Together: "Martha Calling"

- Watch the show with your Little Buddy.
- Listen for the "special" words.
- Find a place where you and your Little Buddy can talk, play, and read together.

Talk and Play Together

Talk with your Little Buddy. Share your ideas, too.

- There are no pets allowed at the Come-On-Inn. Does Martha's family decide to **obey** or **disobey** that **rule?** What do they do?
- What was your favorite part of the story?
- What are some of the **rules** at our school? Are pets **permitted** at our school?

Game: Tic-Tac-Talk—Name the Rule!

This game is like Tic-Tac-Toe, but you play until all of the spaces are filled. There is no winner or loser.

- **I.** Give your Little Buddy five game pieces of one color. Keep five game pieces of a different color for yourself.
- 2. Put a game piece on a picture and tell what the rule is. Use the word allowed, permitted, or forbidden. For example: "No bikes allowed." or "Swimming is forbidden."
- 3. Now it's your Little Buddy's turn to choose a picture and say the **rule**.
- **4**. Play the game until all of the spaces are filled.



There Goes the Neighborhood

Session 8

About the Story

Helen and Alice are making a big fuss about a little kitten. Martha thinks kittens are not to be tolerated. But could this kitten be different?

Special Words

buddy: A buddy is a friend or a pal.

ignore: To *ignore* someone is not to listen to or pay attention to that person.

prejudiced: You are *prejudiced* when you decide you don't like someone before you even know him or her.

tolerate: To tolerate something is to accept something even if you don't like it.

Materials

Game: Choose and Chat

Book:

Reading Buddies Journal

Pencils, markers, scissors

Watch Together: "There Goes the Neighborhood"

- Watch the show with your Little Buddy.
- Listen for the "special" words.
- Find a place where you and your Little Buddy can talk, play, and read together.

Talk and Play Together

Ask your Little Buddy:

- Why do you think Martha was **prejudiced** against cats? What didn't she like about the new kitten?
- Why didn't Martha want the other dogs to know that she and the kitten were **buddies**?
- What made Martha decide to tolerate the new kitten?

Game: Choose and Chat

- **I.** Place the eight game cards face down on a desk or on the floor.
- 2. Explain the rules to your Little Buddy.
 - Your Little Buddy will choose a card. You will then read the card aloud.
 - Both you and your Little Buddy will answer the questions or follow the directions on the card.
- **3.** Try to use one of the special words in your answers. For example, you might say: *I* tolerate spinach, even though *I* don't really like it.
- 4. Take turns choosing cards until all eight cards have been played.

Read and role-play the session plan.
Cut out the cards and play the Choose and Chat game.
Read the selected book aloud. Ask and answer the questions.
Review the Journal activity.

Before meeting with

your Little Buddy.

work with your Big



Dog Fight

Session 9

About the Story

Martha and Skits don't want to share their toy. Now T.D. and Alice are bickering too. Can't they all just get along?

Special Words

bicker: To bicker is to argue or quarrel about little things.

negotiate: When you negotiate, you talk about a problem until you can

agree on a solution.

quarrel: To quarrel is to fight or disagree about something.

truce: A truce is called when people who are fighting agree to stop fighting.

Materials

Game: Truce!

Book:

Reading Buddies Journal

Pencils, markers, scissors, wooden sticks, glue

Watch Together: "Dog Fight"

- Watch the show with your Little Buddy.
- Listen for the "special" words.
- Find a place where you and your Little Buddy can talk, play, and read together.

Talk and Play Together

Talk about these questions wiht your Little Buddy. Share your ideas, too!

- What were Martha and Skits quarreling about? Why did T.D. and Alice start bickering?
- Did you ever call a truce when you were fighting with someone?
- How did Helen help Martha and Skits **negotiate** a solution?

Game: Truce!

- ■. Cut out the pictures of Martha and Skits. Attach them to wooden sticks (if available) to make puppets. You and your Little Buddy will be acting out a scene in which Martha and Skits are quarreling. Then you will both call a truce and negotiate a solution.
- **2.** Set the scene for your Little Buddy. Say, *Martha and Skits are quarreling again. What are they bickering about this time?*
- **3.** Together, decide what Martha and Skits are fighting about. Do they want to watch different shows on TV? Does Martha want to sleep when Skits wants to play?
- **4.** Use the puppets to act out the quarrel.
- 5. Talk about a solution. Will they take turns? Will they play together? Will they share?
- **6.** Say, Let's call a truce! Then act out the solution to the quarrel.



Before meeting with

your Little Buddy, work with your Big

Buddy partner to:

Read and role-play the

 Cut out the Martha and Skits character pictures.

session plan.





Watch Together: "Martha Says It with Flowers"

- Watch the show with your Little Buddy.
- Listen for the "special" words.
- Find a place where you and your Little Buddy can talk, play, and read together.

Talk and Play Together

Talk with your Little Buddy. Share your ideas, too.

- When Martha got on the bus with her basket of flowers, how did she act to the other people on the bus? Was she **considerate** or **inconsiderate**? Why do you think so?
- When Grandma Lucille said "thank you" to Martha for the handkerchief at the bottom of the basket, do you think she was being **sincere**? Why do you think so?
- What sort of **thoughtful** gifts have you given to people? (You can tell your Little Buddy about some of the thoughtful gifts you've given.)

Activity: Make a Thank You Card

- Help your Little Buddy make a thank you card for a family member or friend.
- You'll need markers and scissors. Follow the directions on the "Make a Thank You Card" Activity Sheet.

Read Together

Read the story aloud. Use the special words from the MARTHA SPEAKS show as you talk about these questions with your Little Buddy. Be sure to share your ideas, too.

- Was there a character in this story who was considerate? What did he or she do that was thoughtful?
- Was there a character in this story who was inconsiderate? What did he or she do?
- Show me your favorite picture in the book. What do you like best about it?

Write Together

- Open the Reading Buddies Journal to Session 10. Look at the picture.
- Say to your Little Buddy, Let's **pretend** that we're going to make birthday baskets for someone in our family. Who would you like to make a basket for? What **thoughtful** things would you put in it?
- Write your Little Buddy's answer in the *Journal*. If there's time, help your Little Buddy draw a picture to go with the answer.

Celebrate!

Congratulations! You and your Little Buddy have successfully completed the Martha Speaks Reading Buddies Program. To celebrate, help your Little Buddy fill in his or her name on the Certificate of Achievement (in the back pocket of this guide). Then sign your name on the bottom. Woof, woof, hooray!



NA

Credits



This updated Big Buddies guide was produced by the Education Department of WGBH. The original Big Buddies guide was produced in 2018 and revised in 2010 by the Educational Outreach Department of WGBH.

Director, Educational Outreach
Denise Blumenthal

Manager, Educational Content Sonja Latimore

Manager, Outreach
Mary Haggerty

Editorial Project Director Cyrisse Jaffee

Writer

Elly Schottman (original version)

Designer

Peter Lyons (original version) Jonathan Rissmeyer

Illustrator
Steven Mach
(Games and Activities, original version)

Advisors (original version)

Chris Affleck

Tobin School, Cambridge, MA

Claire Dahill

Tobin School, Cambridge, MA

Sandy Daly

Renbrook School, West Hartford, CT

Betsy Damien

Tobin School, Cambridge, MA

Walter Henderson

Holmes School, Boston, MA

Marguerite Hicks

Orchard Gardens School, Boston, MA

Mike Konig

Loker School, Wayland, MA

Chris Low

Atrium School, Watertown, MA

Aidan McCann

Loker School, Wayland, MA

Helen Sheehy

Bowen School, Newton, MA

Sue Smallidge

Renbrook School, West Hartford, CT

Consultant

Dr. Rebecca Silverman University of Maryland

MARTHA SPEAKS

Executive Producers

Carol Greenwald (WGBH)

Chris Bartleman and Blair Peters

(DHX Media)



Visit us online at **pbskids.org/martha**

















